# 2017 Annual Report on the Commercial Harvest of

# Kangaroos in Western Australia



This report is provided to the Australian Government as a requirement of the *Management Plan for the Commercial Harvest of Kangaroos in Western Australia 2014–2018* under Aim 6, Action 17, Performance Indicator 30.

March 2018



Department of **Biodiversity**, **Conservation and Attractions** 

2017 Harvest Report for Western Australia

## CONTENTS

1. HARVEST STATISTICS: State	1
2. INDUSTRY COMPLIANCE	3
3. UNUSUAL CIRCUMSTANCES	4
4. RESEARCH ACTIVITY	7
5. ASSESSMENT OF PLAN ACTIONS AGAINST PERFORMANCE INDICATORS	8
6. APPENDIX 1: Harvest Statistics for Management Zones	14

## **1. HARVEST STATISTICS**

The statistics for Western Australia's red and western grey commercial kangaroo harvest are presented below in Tables 1.1 and 1.2 and Figures 1 and 2. Commercial harvest for red kangaroos in 2017 was 9.6 per cent of the allowable quota and 26.6 per cent for western grey kangaroos.

### 1.1. Red Kangaroos

Table 1.1. Commercial	harvest figures f	or red kangaroos	for the 2017	calendar vear.
	naivest nguies n	or rea nangaroos		calchaal year.

Population Monitoring Zone	Number harvested	Sex ratio (% male)	Average male carcass weight (kg)	Average female carcass weight (kg)
Central	5,157	78.4	26.2	15.4
Northern	4,230	72.8	27.3	15.5
South East	8,457	92.8	28.2	17.2
Totals (WA)	17,844	81.4	27.2	16.0
State quota	185,000			
Proportion state quota harvested	9.6			

### 1.2. Grey Kangaroos

Table 1.2. Commercial harvest figures for western grey kangaroos for the 2017 calendar year.

Population Monitoring Zone	Number harvested	Sex ratio (% male)	Average male carcass weight (kg)	Average female carcass weight (kg)
Central	4,694	72.3	25.5	16.6
South East	5,809	96.5	28.9	16
South West	40,490	72	30.8	17.8
Totals (WA)	50,993	80.3	28.4	16.8
State quota	191,325			
Proportion state quota harvested	26.6			

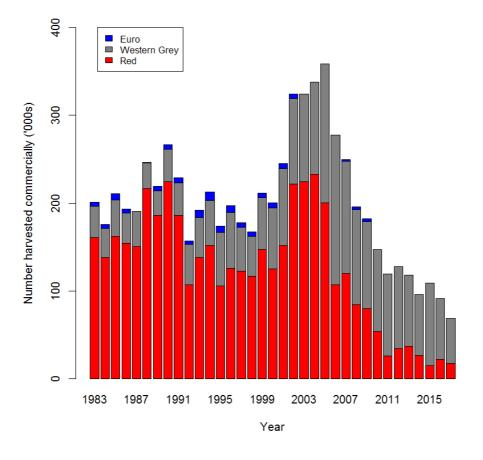


Figure 1. Total harvest in the State for red and western grey kangaroos.

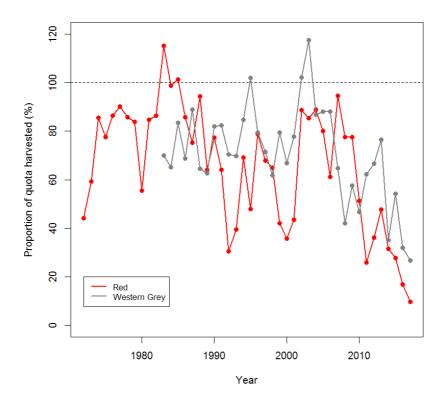


Figure 2. Proportion of quota harvested in the State for red and western grey kangaroos.

### 2. INDUSTRY COMPLIANCE

#### Table 2.1. Summary of compliance monitoring of the commercial kangaroo industry in Western Australia for the 2017 calendar year.

Category		Commerci	ial Activity	
	<b>Regulation 6</b> : Licence to Take Kangaroos for Sale	Regulation 7: Licence to Process	Regulation 8: Active Chiller Units <sup>*</sup>	Regulation 10: Licence to Deal in Skins
Licences issued	376	21^	95	5
Licensees/premises inspected	15	9	30	1
Alleged offences	3	1	0	0
Type of alleged offence	WCA <sup>**</sup> 25(1)(g) – Failed to adhere to licence conditions, by failing to submit monthly returns	WCA** 25(1)(g) – Failed to adhere to licence conditions.		
Letters of warning issued	0	0	0	0
Caution notices issued	3	0	0	0
Prosecutions initiated	1	1	0	0
Convictions	3	2	0	0
Dismissals	0	0	0 0	
Prosecutions pending	0	0	0	0

<sup>^</sup>19 of the 21 Processors were active during 2017. <sup>^</sup>Active chiller units are those chillers identified on shooter returns where there is at least one shooting day of effort assigned to that chiller during the year.

\*\* Wildlife Conservation Act 1950

### **3. UNUSUAL CIRCUMSTANCES**

#### 3.1 Rainfall and Drought

The following information is an excerpt taken from the annual climate summary for Western Australia published by the Bureau of Meteorology (product code IDCKGC51R0; accessed 13 February 2018). The full annual climate summary is available from <a href="http://www.bom.gov.au/climate/current/annual/wa/summary.shtml">http://www.bom.gov.au/climate/current/annual/wa/summary.shtml</a>

Rainfall in 2017 was very much above average for Western Australia and the ninth-wettest year on record. Temperatures were above average overall, with the State mean maximum temperature the eighth-warmest on record.

Overall, WA was wet in much of the north and east and dry along the west coast.

- WA annual rainfall was 42% above average and the ninth-highest since comparable records commenced in 1900.
- Above average rainfall was recorded in northern and eastern parts of WA.
- Below average rainfall was confined to areas near the west coast.
- Above average rainfall was reported in central and south-eastern parts of the South West Land Division (SWLD) with several sites observing their highest annual rainfall on record or highest for at least 30 years.
- Two tropical cyclones, *Blanche* and *22U*, as well as six tropical lows impacted Western Australia between January and April 2017, whilst tropical cyclone *Hilda* also brought significant rainfall to the west Kimberley at the year's end.
- Two tropical lows and associated cloudbands produced notable heavy rainfall in the Pilbara and the SWLD at the end of January and early February with many sites reporting daily rainfall records, resulting in significant flooding in parts of the SWLD.

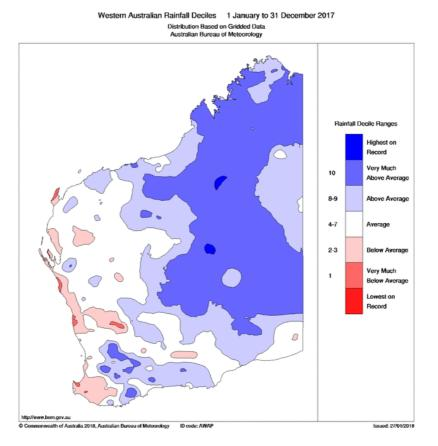
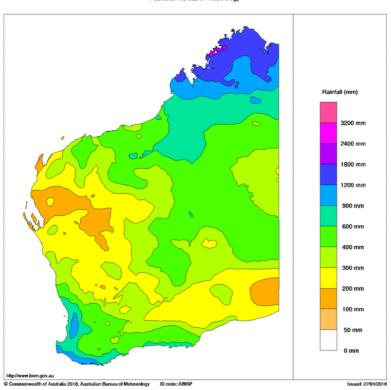


Figure 3.1.A: Rainfall deciles for Western Australia for the 2017 calendar year.



Western Australian Rainfall totals (mm) 1 January to 31 December 2017 Australian Bureau of Meteorology

Figure 3.1.B: Rainfall totals for Western Australia for the 2017 calendar year.

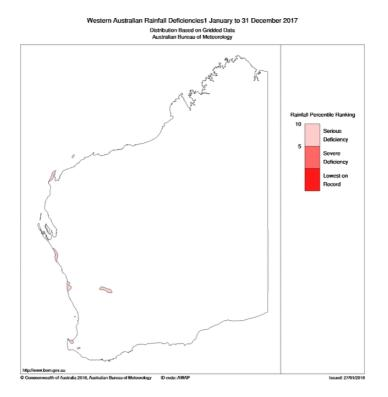
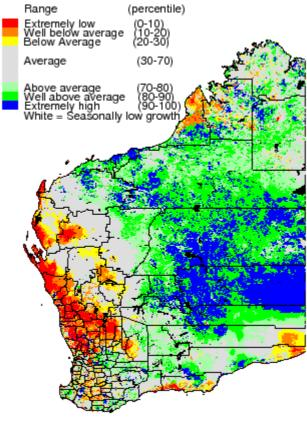


Figure 3.1.C: Drought map for Western Australia for the 2017 calendar year.



www.LongPaddock.qld.gov.au

**Figure 3.1.D:** Pasture growth in Western Australia from February 2017 to January 2018, relative to historical records from 1957.

#### 3.2 Disease

No significant disease outbreaks were detected or reported in populations of commercially harvested kangaroo species in Western Australia in 2017.

#### 3.3 Market factors

Limited demand for carcasses from processors, exacerbated by the closure of V.I.P. Petfoods in 2016, continues to contribute to the significant reduction in active shooting of kangaroos for commercial purposes.

### 4. RESEARCH ACTIVITY

No research or adaptive management experiments related to the commercial harvesting of kangaroos were undertaken or sponsored by the Department in 2017.

### **5. ASSESSMENT OF PLAN ACTIONS AGAINST PERFORMANCE INDICATORS**

Performance	Description	Year					Comments	
Indicator		2013	2014	2015	2016	2017		
1	Random audits of licences issued for commercial activities are conducted annually to ensure licences are being issued in accordance with WA legislation and departmental policies.	$\checkmark$	~	~	~	~		
2	Databases are maintained to ensure licensee information is current and accurate.	✓	$\checkmark$	~	~	~		
3	Licence conditions are reviewed annually and where necessary amended.	~	$\checkmark$	~	~	~		
4	Licensees are advised in writing of any changes to licence conditions within one month of such changes being approved by the Director of Science and Conservation or delegate.	$\checkmark$	~	~	~	~		
5	Licence conditions for professional shooters and processors will stipulate that kangaroos cannot be shot, sold or received unless they have been taken in accordance with the National COP.	$\checkmark$	~	~	~	~		
6	Copies of the National COP will be made available from the department's website.	$\checkmark$	$\checkmark$	~	~	~		
7	The Department will participate and support any revisions to the current, nationally-endorsed code of practice.	n/a	n/a	n/a	n/a	~	The Department is participating in the review of the Code of Practice.	
8	All prospective professional shooters must have completed an accredited test of marksmanship and completed NSW TAFE Course 5725 (Australian Game Meat, Hygiene and Handling) as a pre- requisite before being issued with a professional shooters' licence.	~	~	~	~	~	357-R1011V01 - Game Harvester Skill Set	

Performance	Description			Year			Comments
Indicator		2013	2014	2015	2016	2017	
9	All kangaroo processing works are inspected by authorised departmental officers at least annually during the life of the Management Plan to ensure compliance with Western Australian legislation.	×	×	×	×	×	<ul><li>47 per cent of active processing establishments were inspected in 2017.</li><li>10 active processing works were not inspected.</li><li>2 processing works were not active.</li></ul>
10	Twenty percent of active chillers are inspected by authorised departmental officers annually during the life of the Management Plan to ensure compliance with Western Australian legislation.	$\checkmark$	×	~	~	✓	
11	The vehicles of licensed professional shooters loaded with kangaroo carcasses are inspected opportunistically during the life of the Management Plan to ensure compliance with Western Australian legislation.	~	~	~	~	~	
12	Develop and implement improved procedures for reporting on actions included under Performance Indicators 9 to 11.	$\checkmark$	~	~	~	$\checkmark$	
13	Reports of unlicensed activities and activities in breach of legislation are investigated to the fullest extent possible and, where sufficient evidence is available, offenders are issued with expiation notices or prosecuted as appropriate.	~	~	~	~	~	
14	During the life of this plan, all incoming industry returns are scrutinised and discrepancies are investigated and resolved.	$\checkmark$	~	~	~	$\checkmark$	
15	A compliance database is maintained.	$\checkmark$	$\checkmark$	$\checkmark$	$\checkmark$	✓	
16	Aerial surveys are undertaken annually and population estimates are calculated in accordance with this management plan.	$\checkmark$	~	~	~	~	

Performance	Description			Year	Comments		
Indicator		2013	2014	2015	2016	2017	
17	Commercial harvest quotas are set in accordance with the management plan.	$\checkmark$	<ul> <li>✓</li> </ul>	$\checkmark$	✓	<b>~</b>	
18	Regional quotas and the state-wide quotas are never exceeded.	×	$\checkmark$	$\checkmark$	$\checkmark$	$\checkmark$	
19	The Australian Government is advised of commercial harvest quotas for the following calendar year by 30 November.	$\checkmark$	~	×	~	~	
20	Following endorsement by the Australian government department responsible for administering the EPBC Act, the quota submission will be made available to the public via the department's website.	n/a	n/a	~	~	~	
21	Sudden or acute changes in the average carcass weights are investigated to identify possible causes of the change.	n/a	n/a	n/a	n/a	n/a	
22	Sudden or acute changes in the sex ratios of harvested kangaroos are investigated to identify possible causes of the change.	n/a	n/a	n/a	n/a	n/a	
23	Commercial harvest rates will be reduced or the commercial kangaroo harvest suspended if density estimates reach the thresholds identified in the management plan and suspensions or reductions will remain in place until surveys indicate that kangaroo densities have increased above the density threshold.	$\checkmark$	~	~	~	~	
24	As a minimum, trends in population estimates, harvest tallies, carcass weights and sex ratios will be analysed annually and published on the department's website in annual and quota reports.	~	~	~	~	~	

Performance	Description			Year	Comments		
Indicator		2013	2014	2015	2016	2017	
25	All proposals to undertake active adaptive management experiments are reviewed and assessed by the Department in accordance with the criteria outlined in this management plan.	n/a	n/a	n/a	n/a	n/a	No active adaptive management experiments were undertaken in 2017.
26	All necessary approvals are obtained prior to the commencement of any experiments that test deliberate management interventions.	n/a	n/a	n/a	n/a	n/a	No experiments to test deliberate management interventions were undertaken in 2017.
27	All adaptive management experiments are continuously monitored and conducted according to approval conditions.	n/a	n/a	n/a	n/a	n/a	No adaptive management experiments were undertaken in 2017.
28	Results of all experiments testing deliberate management interventions are published in an appropriate forum.	n/a	n/a	n/a	n/a	n/a	No experiments to test deliberate management interventions were undertaken in 2017.
29	During the life of this plan, the Department will support research on the ecology of harvested species of kangaroos or commercial harvest management as appropriate.	n/a	n/a	n/a	n/a	n/a	No research into the ecology of harvested species of kangaroos was sponsored by the Department in 2017.
30	An annual report will be provided to the Commonwealth by 31 March of the following year.	$\checkmark$	~	~	~	~	
31	KMAC meets at least once per year to review the progress of the Management Plan for the Commercial Harvest of Kangaroos in Western Australia 2014– 2018 in relation to the goal and aims of the plan.	~	~	~	~	~	KMAC met on 8 December 2017.
32	KMAC is provided with annual updates on commercial harvest and tag issue throughout the life of this plan.	$\checkmark$	~	$\checkmark$	~	$\checkmark$	
33	KMAC is provided with other relevant information as required or as necessary throughout the life of this plan.	$\checkmark$	~	$\checkmark$	~	~	

Performance			Year		Comments		
Indicator		2013	2014	2015	2016	2017	
34	<ul> <li>Throughout the life of this plan, the Department's website will contain the following information as a minimum standard: <ul> <li>the current management plan;</li> <li>the current quota submission document;</li> <li>the current annual report submitted to the Commonwealth;</li> <li>information sheets on kangaroo biology and management; and</li> </ul> </li> </ul>	√	~	~	~	~	See: <u>http://www.dpaw.wa.gov.au/plants-and-animals/animals/kangaroo-</u> <u>management-in-western-australia</u>
35	relevant contact information.  Publicly available information on kangaroo management is provided to interested parties as soon as practicable on request.	√	~	~	~	$\checkmark$	
36	Relevant departmental staff will participate in interviews with the media where appropriate.	$\checkmark$	~	~	~	~	
37	Media releases are prepared for issues of interest to the community when appropriate.	$\checkmark$	~	~	~	$\checkmark$	

Performance	Description	Year Comments			Year			
Indicator		2013	2014	2015	2016	2017		
38	<ul> <li>As a minimum, all prospective kangaroo shooters who are issued with a Licence to Take Kangaroos for Sale for the first time, or who have not held a valid licence during the term of the current management plan, will be provided with written information on the following: <ul> <li>pre-requisites for obtaining a licence</li> <li>licence conditions;</li> <li>regulations for taking kangaroos for damage mitigation;</li> <li>open and close season areas for red and western grey kangaroos;</li> <li>a copy of the National Code Of Practice; and</li> <li>Fauna Notes 29 (western grey kangaroo) and 31 (red kangaroo) and any revisions thereof that are available on the department's website.</li> </ul> </li> </ul>	✓	~	~	~	~		

### Appendix 1.

#### 1. Northern Zone

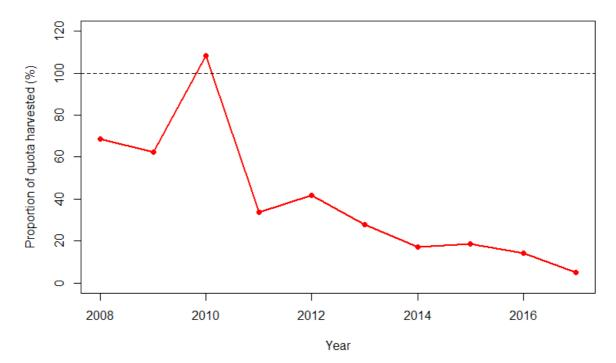
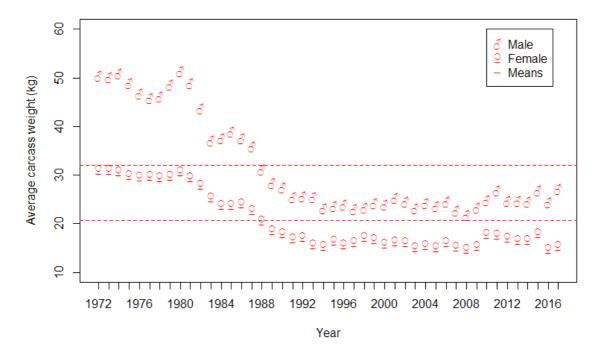
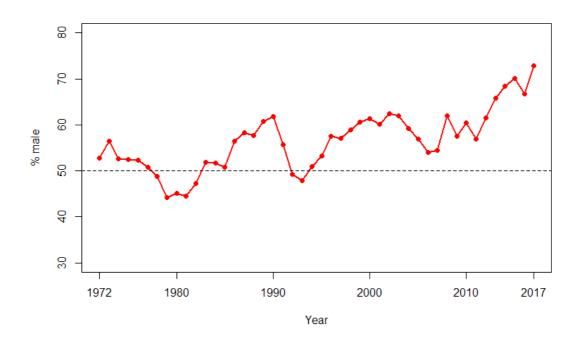


Figure A1.1. Proportion of total quota harvested (%) for red kangaroos in the Northern Zone between 2008 and 2017.

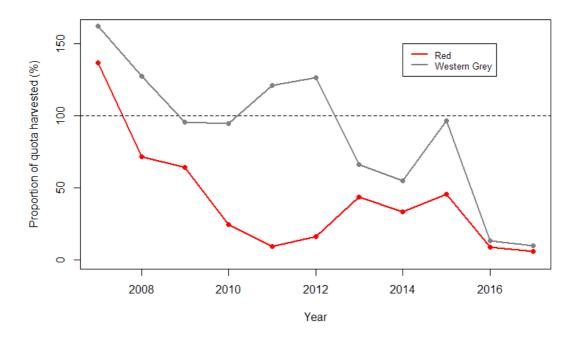


**Figure A1.2.** Average carcass weight of male and female red kangaroos harvested in the Northern Zone between 1972 and 2017. The upper red dashed line represents the average carcass weight for male kangaroos across all years and the lower red dashed line is the average carcass weight for females.

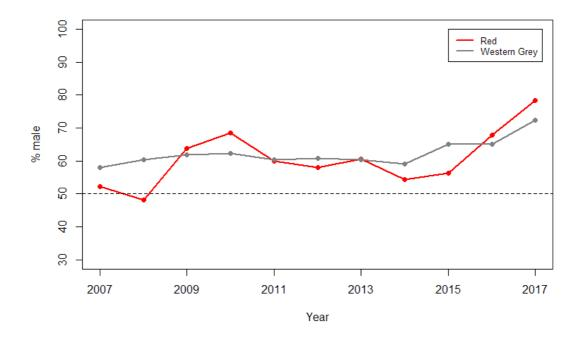


**Figure A1.3.** Sex ratio (expressed as a percentage) of male to female red kangaroos harvested in the Northern Zone between 1972 and 2017.

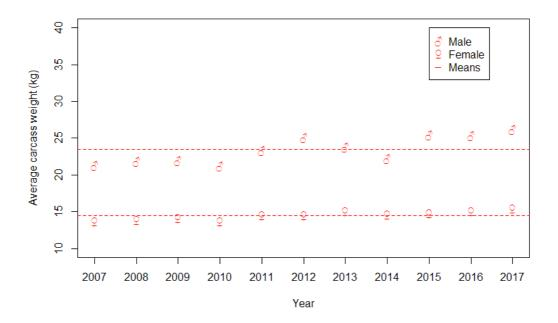
### 2. Central Zone



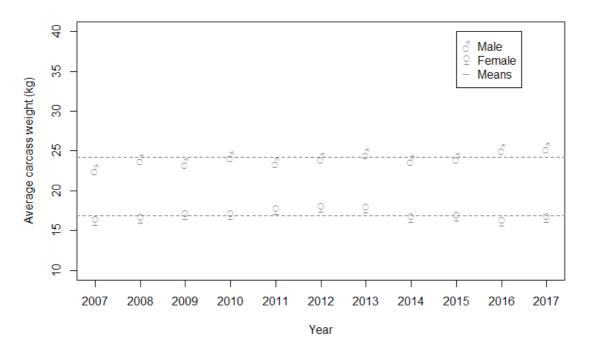
**Figure A2.1.** Proportion of total quota harvested (%) for red and western grey kangaroos in the Central Zone between 2007 and 2017.



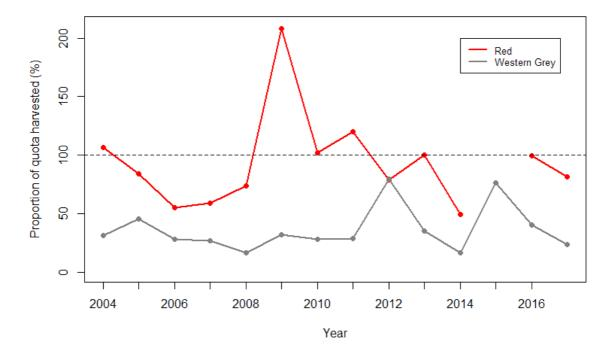
**Figure A2.2.** Sex ratio (expressed as a percentage) of male to female kangaroos harvested in the Central Zone between 2007 and 2017.



**Figure A2.3.** Average carcass weight of male and female red kangaroos harvested in the Central Zone between 2007 and 2017. The upper red dashed line represents the average carcass weight for male kangaroos across all years and the lower red dashed line is the average carcass weight for females.

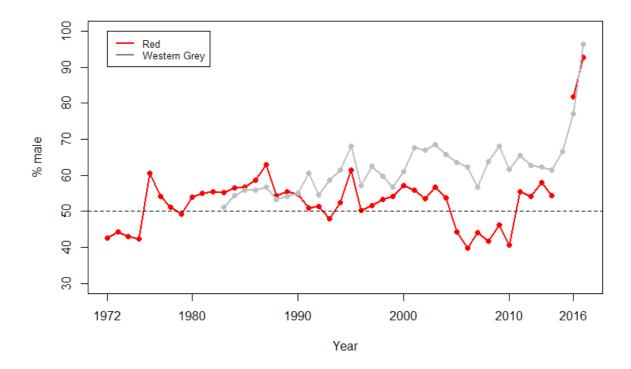


**Figure A2.4.** Average carcass weight of male and female grey kangaroos harvested in the Central Zone between 2007 and 2017. The upper grey dashed line represents the average carcass weight for male kangaroos across all years and the lower grey dashed line is the average carcass weight for females.

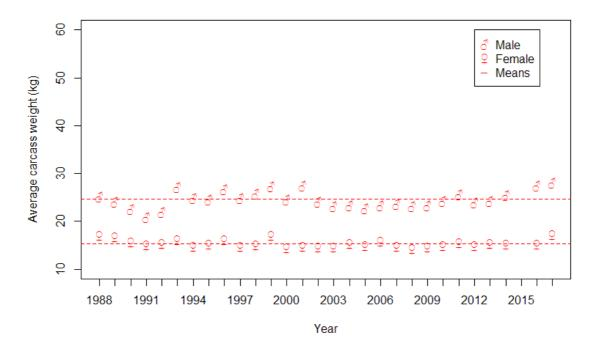


#### 3. South East Zone

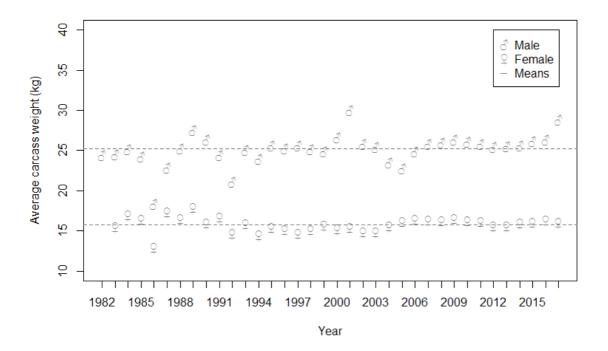
**Figure A3.1.** Proportion of total quota harvested (%) for red and western grey kangaroos in the South East Zone between 2004 and 2017. Note: No red kangaroo harvest was taken in 2015.



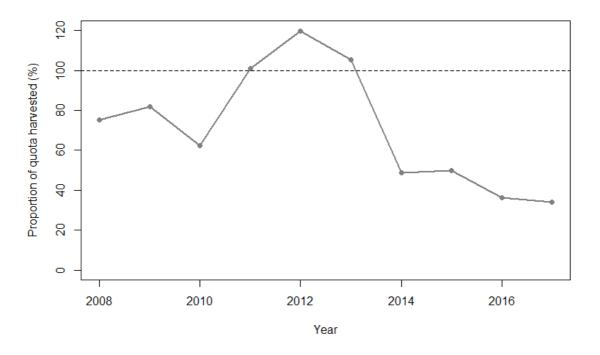
**Figure A3.2.** Sex ratio (expressed as a percentage) of male to female kangaroos harvested in the South East Zone between 1972 and 2017. Note: No red kangaroo harvest was taken in 2015.



**Figure A3.3.** Average carcass weight of male and female red kangaroos harvested in the South East Zone between 1988 and 2017. The upper red dashed line represents the average carcass weight for male kangaroos across all years and the lower red dashed line is the average carcass weight for females.

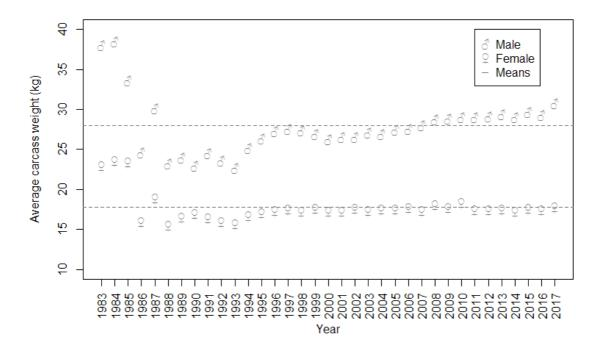


**Figure A3.4.** Average carcass weight of male and female grey kangaroos harvested in the South East Zone between 1982 and 2017. The upper grey dashed line represents the average carcass weight for male kangaroos across all years and the lower grey dashed line is the average carcass weight for females.

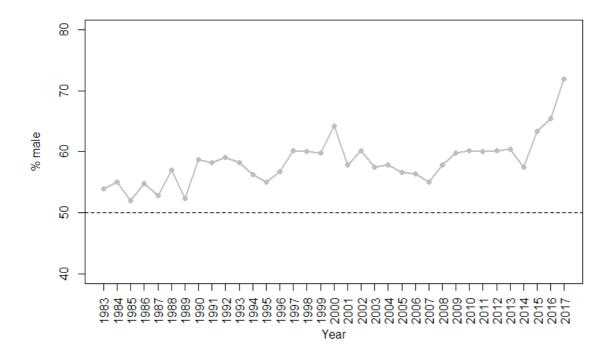


#### 4. South West Zone

Figure A4.1. Proportion of total quota harvested (%) for grey kangaroos in the South West Zone between 2008 and 2017.



**Figure A4.2.** Average carcass weight of male and female grey kangaroos harvested in the South West Zone between 1983 and 2017. The upper grey dashed line represents the average carcass weight for male kangaroos across all years and the lower grey dashed line is the average carcass weight for females.



**Figure A4.3.** Sex ratio (as a percentage) of male to female grey kangaroos harvested in the South West Zone between 1983 and 2017.